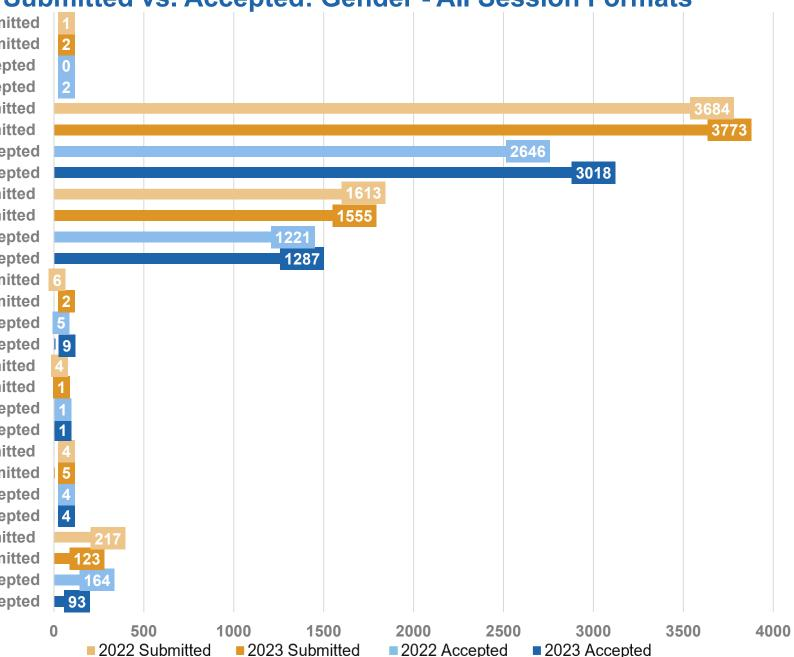
PAS 2022 & 2023 Submitted vs. Accepted: Gender - All Session Formats

22 Agender Submitted 23 Agender Submitted **22 Agender Accepted 23 Agender Accepted** 22 Female Submitted **23 Female Submitted** 22 Female Accepted **23 Female Accepted** 22 Male Submitted 23 Male Submitted 22 Male Accepted 23 Male Accepted 22 Non-Binary Submitted 23 Non-Binary Submitted 22 Non-Binary Accepted 23 Non-Binary Accepted **22 Other Submitted** 23 Other Submitted 22 Other Accepted **23 Other Accepted** 22 Transgender Submitted 23 Transgender Submitted **22 Transgender Accepted 23 Transgender Accepted** 22 Prefer Not To Respond Submitted 23 Prefer Not To Respond Submitted 22 Prefer Not To Respond Accepted 23 Prefer Not To Respond Accepted



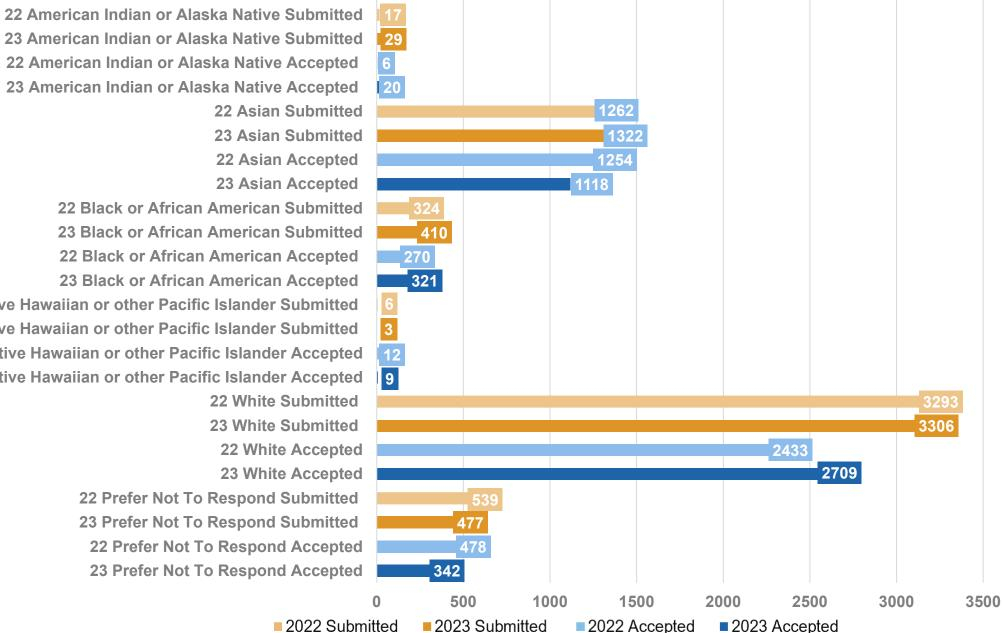
PAS 2022 & 2023 Submitted vs. Accepted: Ethnicity - All Sessions

22 Hispanic or Latino 409 253 314 4698 3672 3806 371 301 500 1000 1500 2000 2500 3000 3500 4500 0 4000 5000

23 Hispanic or Latino 22 Hispanic or Latino 23 Hispanic or Latino 22 Not Hispanic or Latino 23 Not Hispanic or Latino 22 Not Hispanic or Latino 23 Not Hispanic or Latino 22 Prefer Not To Respond Submitted 23 Prefer Not To Respond Submitted 22 Prefer Not To Respond Accepted 23 Prefer Not To Respond Accepted

> 2022 Accepted 2022 Submitted 2023 Submitted 2023 Accepted



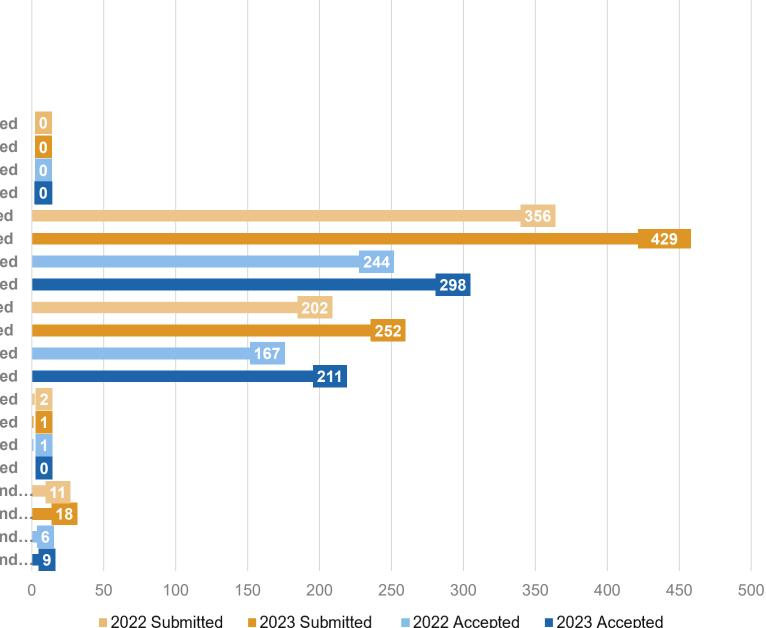


22 American Indian or Alaska Native Accepted 23 American Indian or Alaska Native Accepted 22 Asian Submitted 23 Asian Submitted 22 Asian Accepted 23 Asian Accepted 22 Black or African American Submitted 23 Black or African American Submitted 22 Black or African American Accepted 23 Black or African American Accepted 22 Native Hawaiian or other Pacific Islander Submitted 23 Native Hawaiian or other Pacific Islander Submitted 22 Native Hawaiian or other Pacific Islander Accepted 23 Native Hawaiian or other Pacific Islander Accepted 22 White Submitted 23 White Submitted 22 White Accepted 23 White Accepted 22 Prefer Not To Respond Submitted 23 Prefer Not To Respond Submitted

22 Prefer Not To Respond Accepted 23 Prefer Not To Respond Accepted

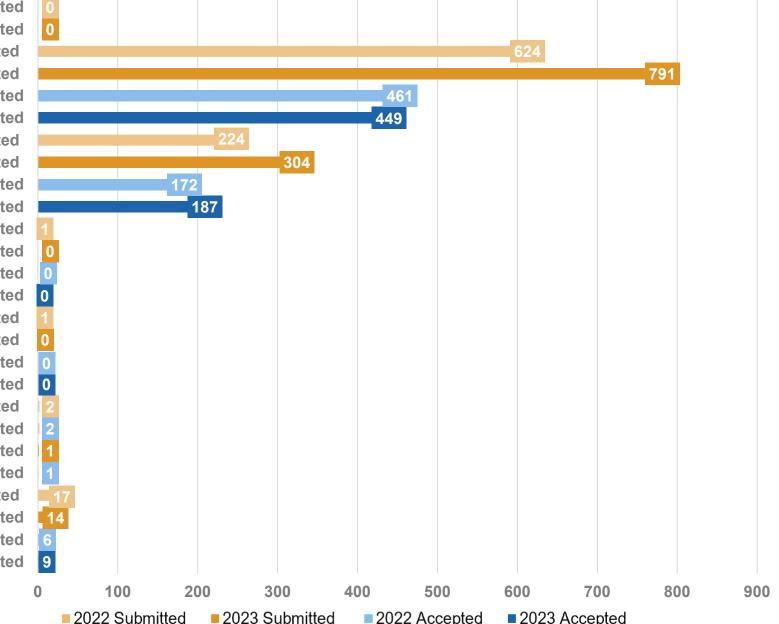
PAS 2022 & 2023 Submitted vs. Accepted: Gender - Scholarly Sessions

22 Agender Submitted **23 Agender Submitted** 22 Agender Accepted 23 Agender Accepted **22 Female Submitted 23 Female Submitted 22 Female Accepted 23 Female Accepted** 22 Male Submitted 23 Male Submitted 22 Male Accepted 23 Male Accepted 22 Non-Binary Submitted 23 Non-Binary Submitted 22 Non-Binary Accepted 23 Non-Binary Accepted 22 Prefer Not To Respond... 23 Prefer Not To Respond... 23 Prefer Not To Respond... 9



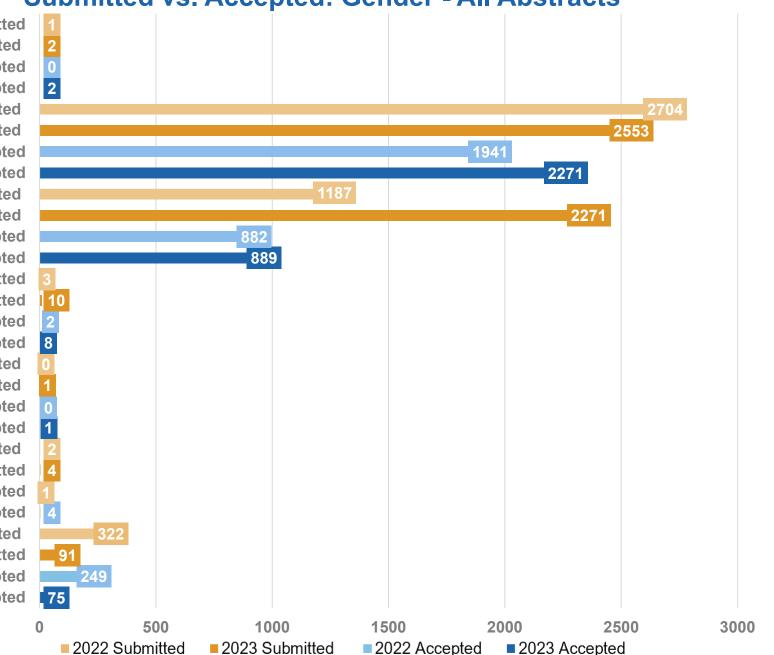
PAS 2022 & 2023 Submitted vs. Accepted: Gender - Workshops

22 Agender Submitted 0 **23 Agender Submitted 22 Female Submitted** 23 Female Submitted **22 Female Accepted 23 Female Accepted** 22 Male Submitted 23 Male Submitted 22 Male Accepted 23 Male Accepted 22 Non-Binary Submitted 23 Non-Binary Submitted 22 Non-Binary Accepted 23 Non-Binary Accepted 0 22 Other Submitted 23 Other Submitted **22 Other Accepted** 0 **23 Other Accepted** 22 Transgender Submitted **23 Transgender Submitted** 22 Transgender Accepted 23 Transgender Accepted 22 Prefer Not To Respond Submitted 23 Prefer Not To Respond Submitted 14 22 Prefer Not To Respond Accepted 9 23 Prefer Not To Respond Accepted

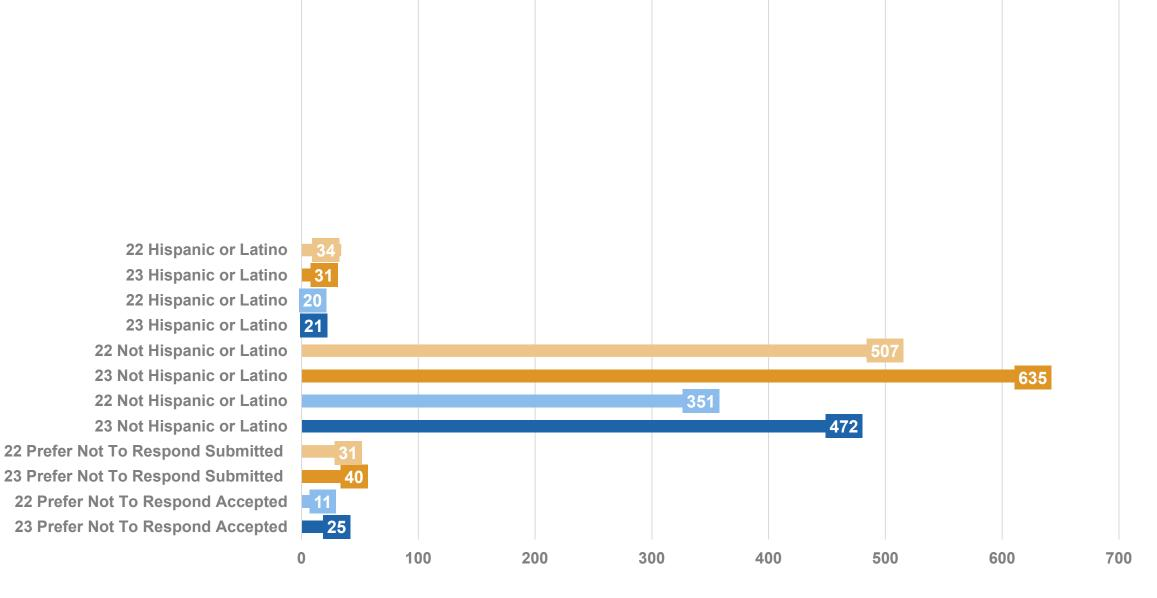




22 Agender Submitted **23 Agender Submitted 22 Agender Accepted 23 Agender Accepted** 22 Female Submitted 23 Female Submitted 22 Female Accepted **23 Female Accepted** 22 Male Submitted 23 Male Submitted 22 Male Accepted 23 Male Accepted 22 Non-Binary Submitted 23 Non-Binary Submitted 22 Non-Binary Accepted 23 Non-Binary Accepted 22 Other Submitted **23 Other Submitted 22 Other Accepted 23 Other Accepted** 22 Transgender Submitted 23 Transgender Submitted 22 Transgender Accepted **23 Transgender Accepted** 22 Prefer Not To Respond Submitted 23 Prefer Not To Respond Submitted 22 Prefer Not To Respond Accepted 23 Prefer Not To Respond Accepted



PAS 2022 & 2023 Submitted vs. Accepted: Ethnicity - Scholarly Sessions



2022 Submitted 2023 Submitted 2022 Accepted 2023 Accepted

PAS 2022 & 2023 Submitted vs. Accepted: Ethnicity - Workshops

85 .47 41 987 568 576 43 36 33 200 400 600 800 1000 0 2022 Accepted 2023 Accepted 2022 Submitted 2023 Submitted

22 Hispanic or Latino 23 Hispanic or Latino 22 Hispanic or Latino 23 Hispanic or Latino 23 Hispanic or Latino 23 Not Hispanic or Latino 23 Prefer Not To Respond Submitted 23 Prefer Not To Respond Accepted 23 Prefer Not To Respond Accepted

1200

PA\$ 2022 & 2023 Submitted vs. Accepted: Ethnicity - All Abstracts

22 Hispanic or Latino 23 Hispanic or Latino 293 22 Hispanic or Latino 206 252 23 Hispanic or Latino 22 Not Hispanic or Latino 23 Not Hispanic or Latino 3076 2500 22 Not Hispanic or Latino 2758 23 Not Hispanic or Latino 22 Prefer Not To Respond Submitted 23 Prefer Not To Respond Submitted 288 22 Prefer Not To Respond Accepted 222 23 Prefer Not To Respond Accepted 243 1000 1500 2500 0 500 2000 3000 3500 4000

2023 Accepted

2022 Submitted 2023 Submitted 2022 Accepted



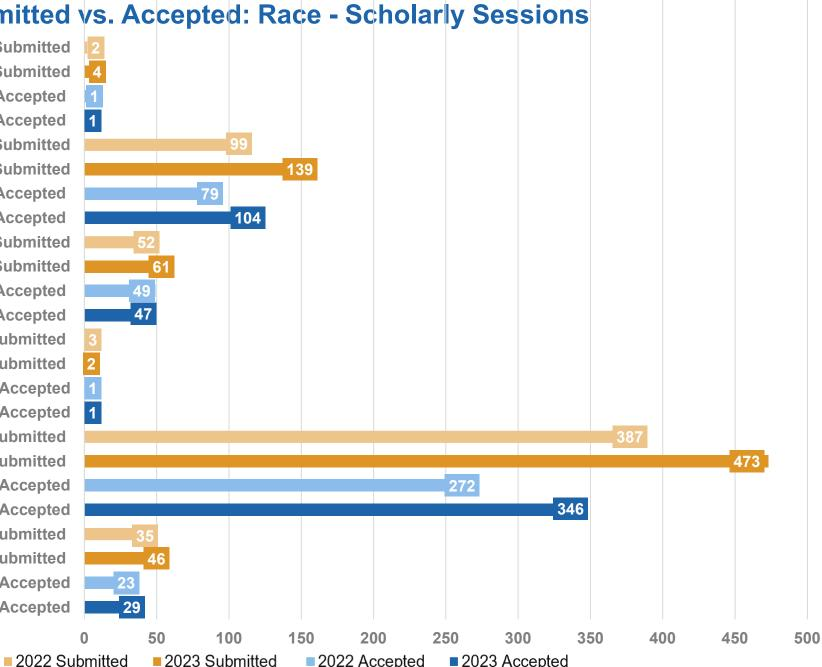
22 American Indian or Alaska Native Submitted 23 American Indian or Alaska Native Submitted 22 American Indian or Alaska Native Accepted 23 American Indian or Alaska Native Accepted

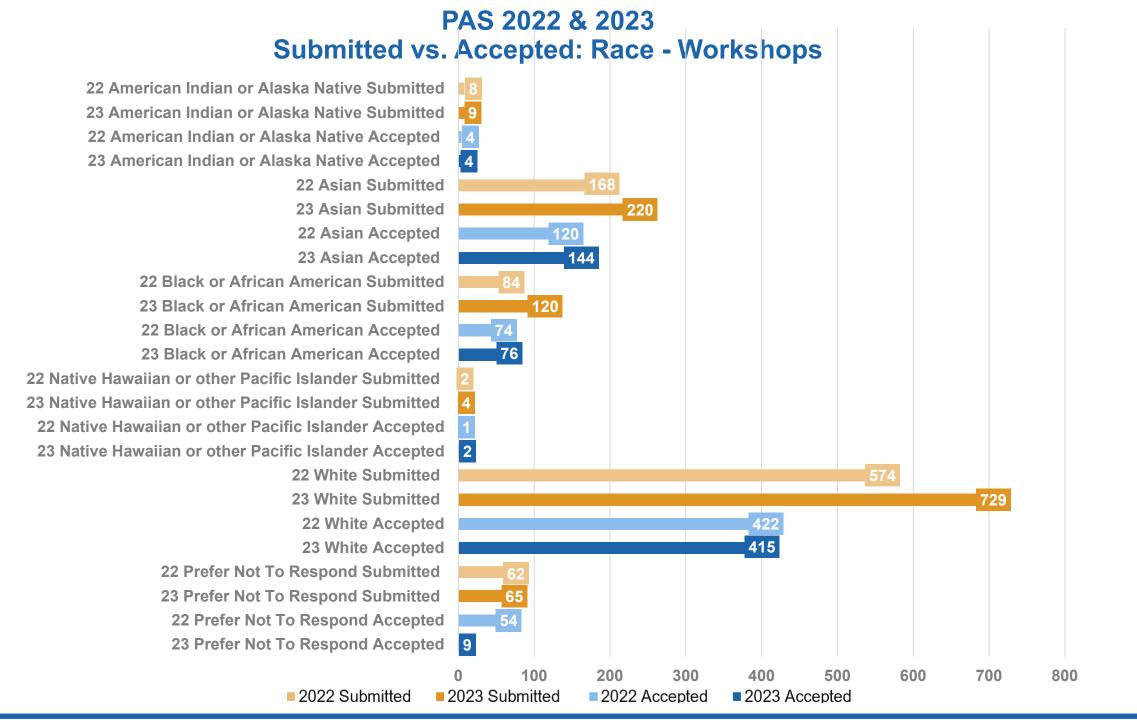
> 22 Asian Submitted 23 Asian Submitted 22 Asian Accepted 23 Asian Accepted

22 Black or African American Submitted 23 Black or African American Submitted 22 Black or African American Accepted 23 Black or African American Accepted 22 Native Hawaiian or other Pacific Islander Submitted 23 Native Hawaiian or other Pacific Islander Submitted 22 Native Hawaiian or other Pacific Islander Accepted 23 Native Hawaiian or other Pacific Islander Accepted 22 White Submitted

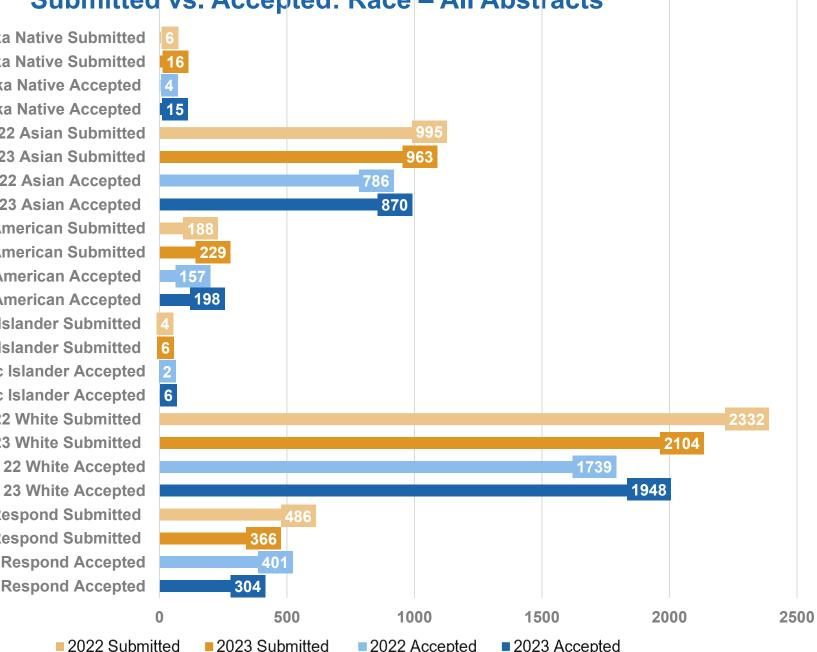
23 White Submitted 22 White Accepted 23 White Accepted 22 Prefer Not To Respond Submitted

23 Prefer Not To Respond Submitted 22 Prefer Not To Respond Accepted 23 Prefer Not To Respond Accepted









22 American Indian or Alaska Native Submitted 23 American Indian or Alaska Native Submitted 22 American Indian or Alaska Native Accepted 23 American Indian or Alaska Native Accepted 22 Asian Submitted 23 Asian Submitted 22 Asian Accepted

23 Asian Accepted

22 Black or African American Submitted 23 Black or African American Submitted 22 Black or African American Accepted 23 Black or African American Accepted

22 Native Hawaiian or other Pacific Islander Submitted 23 Native Hawaiian or other Pacific Islander Submitted 22 Native Hawaiian or other Pacific Islander Accepted 23 Native Hawaiian or other Pacific Islander Accepted 22 White Submitted

> 23 White Submitted 22 White Accepted

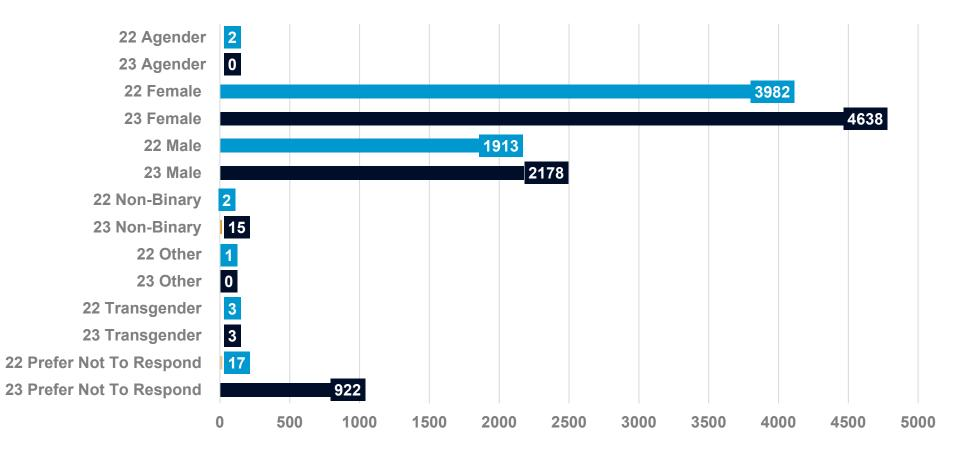
22 Prefer Not To Respond Submitted 23 Prefer Not To Respond Submitted 22 Prefer Not To Respond Accepted 23 Prefer Not To Respond Accepted

2022 Submitted

2023 Submitted

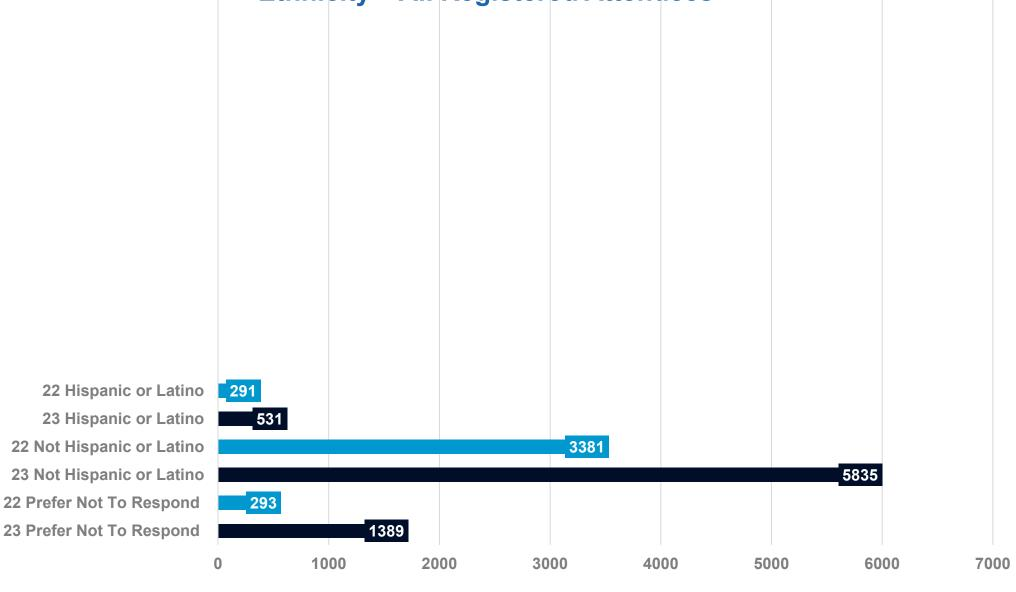
2022 Accepted

PAS 2022 & 2023 Gender – All Registered Attendees

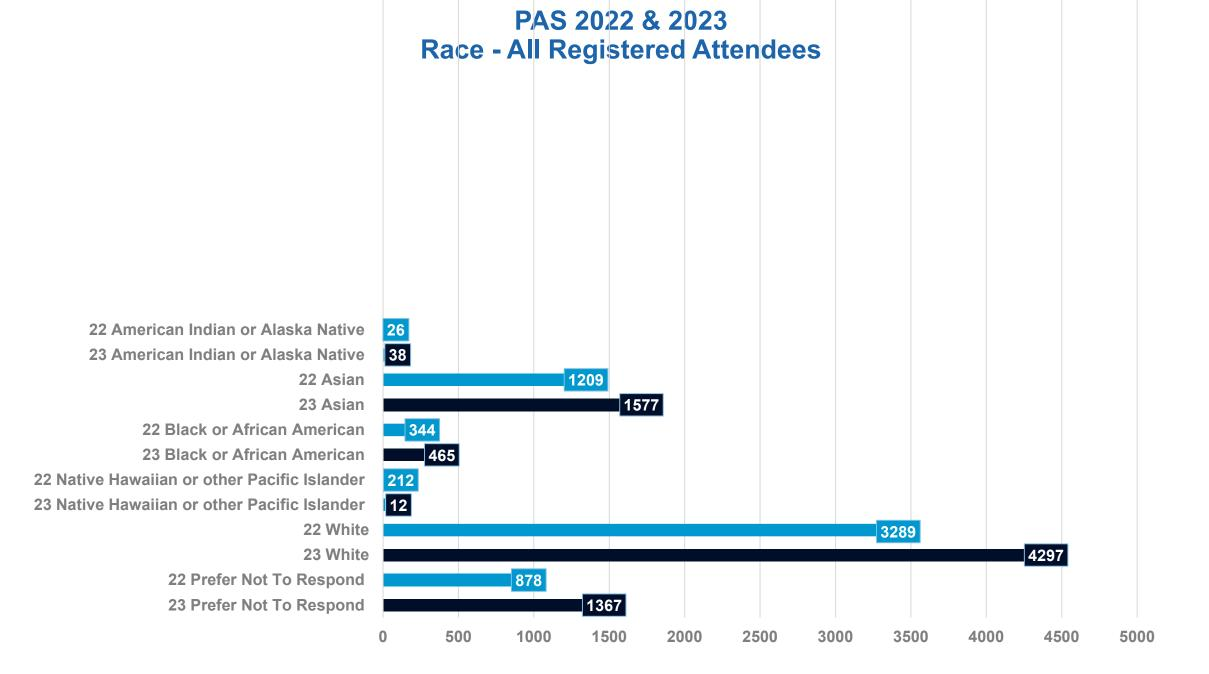


■2022 Attendees ■2023 Attendees

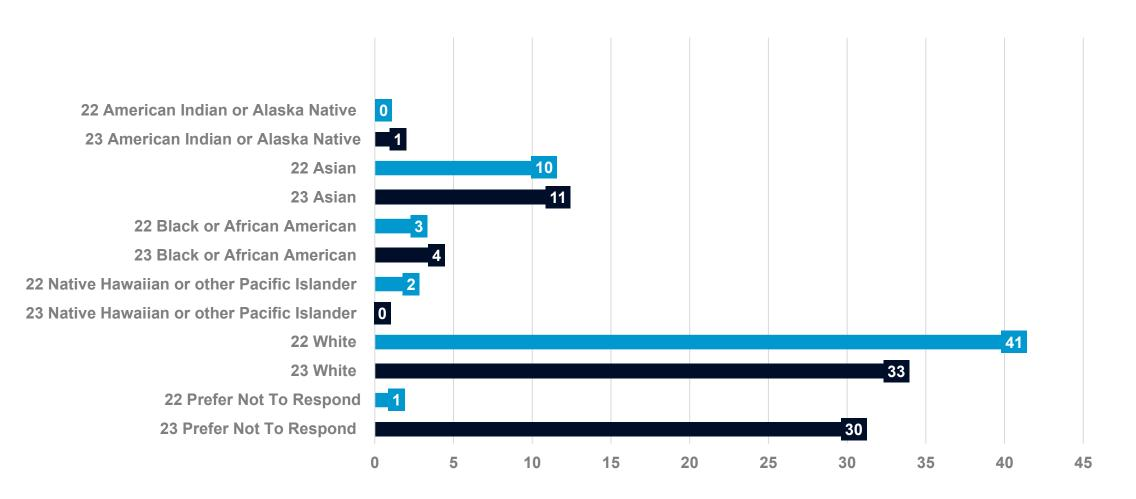




■ 2022 Attendees ■ 2023 Attendees

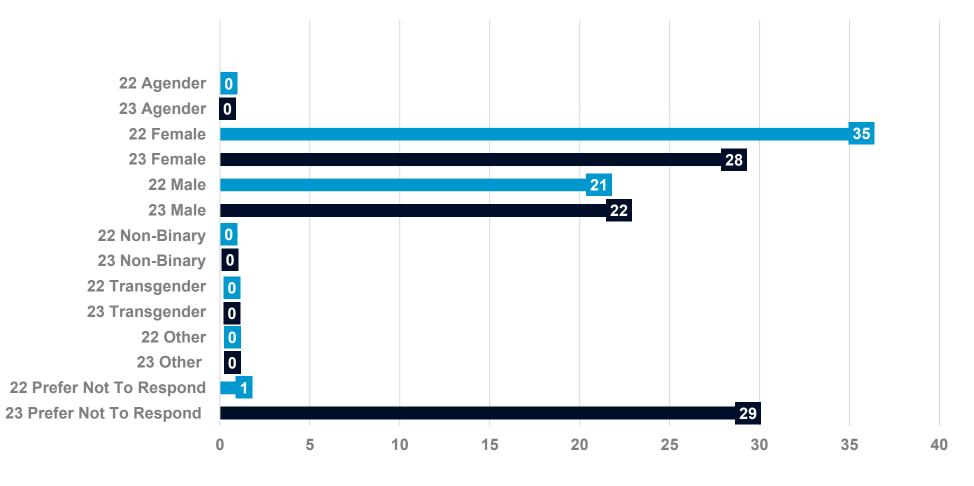


PAS 2022 & 2023 Race – Program Committee Members



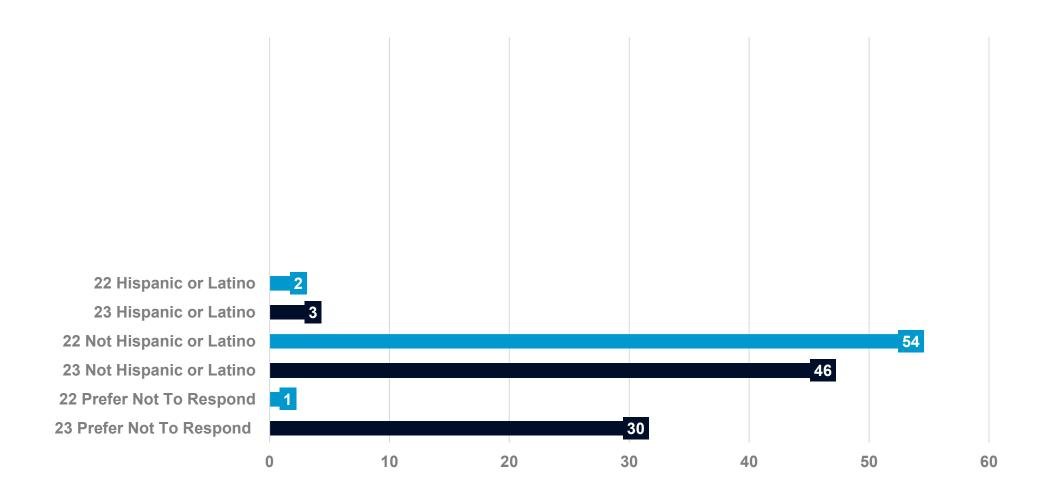
■2022 Members ■2023 Members

PAS 2022 & 2023 Gender – Program Committee Members



■2022 Members ■2023 Members

PAS 2022 & 2023 Gender – Program Committee Members



■2022 Members ■2023 Members